

# Shopping Cart Integration for Product Catalog Software

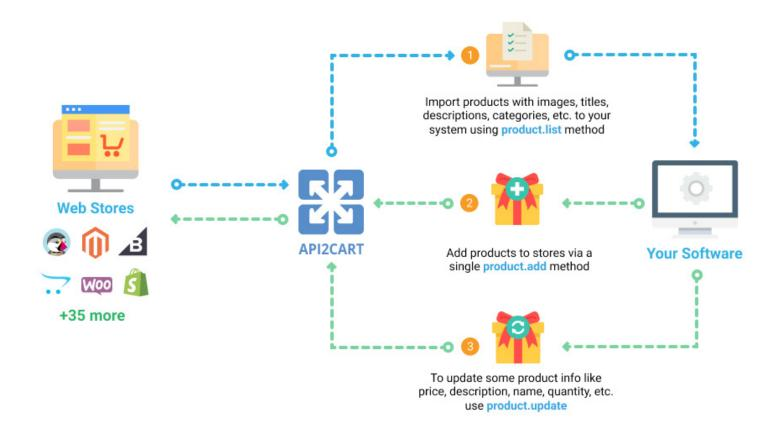
## **Unified** approach



## **USE CASES**

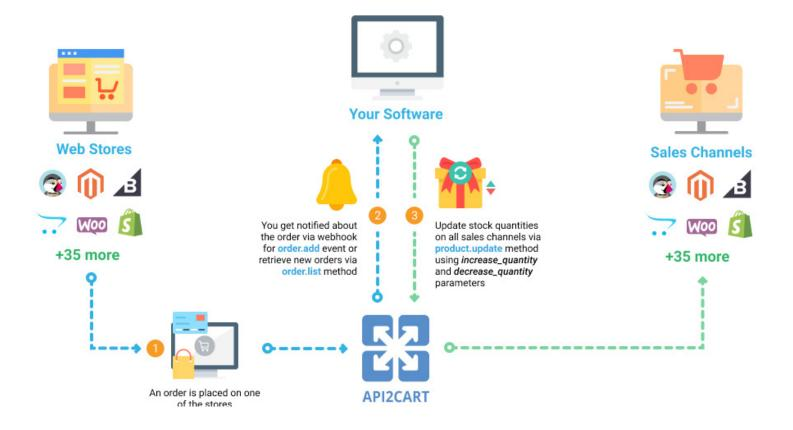
## Work with product data

With API2Cart it is easy to import, add, update products and their details



## Keep stock up-to-date

### Keeping inventory data accurate and in sync across all selling channels is vital for online store owners

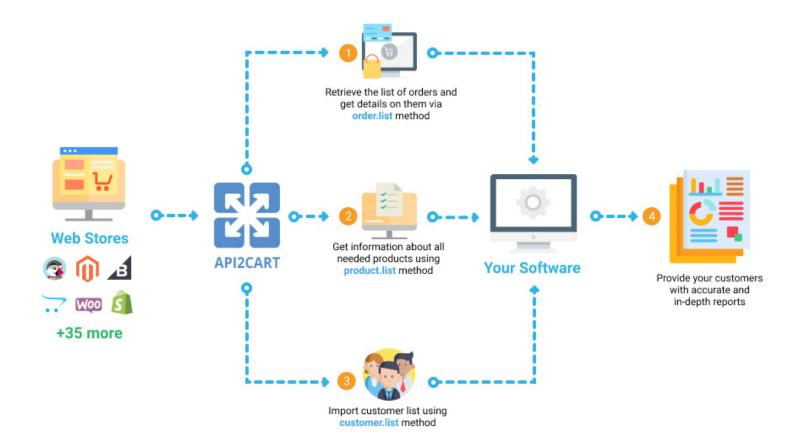


## Filter by categories



## Make comprehensive reports

Provide real-time analytics and reports regarding performance of online catalog



## Why Product Catalog Software Needs Integration with Shopping Platforms?

Product Catalog Software allows eCommerce businesses to present product information in a well organized manner. Particularly, such system enables to build automatic catalogs, organize product data and images, create digital library, etc. Carrying out its key functions requires the ability to access and process the data such as product descriptions, images, prices, orders and categories. Thus, **seamless integration with shopping carts and marketplaces is of paramount importance for such systems**.

No matter how daunting this sounds, integrations are unavoidable. What is avoidable, however, is more integrations and the problems they entail.

**API2Cart makes integration with multiple shopping carts and marketplaces so much easier, faster and cheaper.** Also, API2Cart takes care of further multi-platform maintenance. You integrate with the API once, get connected to more than 35 e-commerce platforms, and don't worry about upgrading your code every time new versions of carts come out.

## How shopping cart integration builds a critical link in the chain

For you, as a product catalog software provider, retailers' online stores and marketplaces are a valuable asset.

On the level of code and transactions, info from stores powers the majority of functions and internal processes product catalog software covers. In particular, integration with customer stores via API2Cart enables the software to do the following:

- import products, attributes, product variants, images, categories, prices
- build product catalogs
- keep catalog stock and pricing up-to-date
- create product libraries
- compile reports

Quality of eCommerce product catalog software depends on its level and quality of integration with shopping carts. Integration means tying your application with a third party, so should something go wrong and an information loss or distortion occurs, and a whole lot of integrated processes will go on the blink. The consequence of this will be, that first your customers, and then you, will suffer losses.

The best way to integrate safely is to invest into a well-coined connection via API2Cart Unified Shopping Cart and Marketplace API. Having dealt with hundreds of integrations, our team have learned the pain points that various web and mobile applications face. With these in mind, we crafted our unified API that lets your product seamlessly communicate with clients' stores, be they based on Shopify, Magento, WooCommerce, or any other shopping cart or marketplace that we support.

## **API2Cart Methods for Product Catalog Software**

API2Cart has rich capabilities for product catalog software. We provide the whole scope of functionality to get and manage all needed info on products, orders, prices, categories, stock levels, customers, etc. Let's dig deeper into the methods which help to perform the integration.

## **Inventory control**

### Sync product quantities across all sales channels

Keeping inventory data accurate and in sync is vital for retail business. Double check product availability by using **product.info** method, which returns items' quantity in stock.

Once the order is placed on any of sales channels your system can automatically update stock level of product using **product.update** method.

## Work with product data

Use **product.list** method to get list of products along with all related info and images. It returns product descriptions, types, prices, sizes, variants, quantity, etc.

Update product data on different stores using product.update.

Get details on product variants via product.variant.info method.

## Work with Categories

API2Cart provides ability to work with categories in a number of ways. In particular, we have the following methods:

category.add	category.assign	category.image.update
category.delete	category.unassign	category.image.delete
category.update	category.image.add	

## **Import orders**

With API2Cart it is easy for your software to gather orders from different stores. There are two ways to learn about new orders on stores.

### - Webhook for order.add event

First is setting the webhooks for order.add event to get notified every time the new order is placed. Using webhooks is much more beneficial way in comparison to polling an API, as it decreases the server load, saves API requests, and provides more up-to-date info.

#### - order.list method

Another option for tracking new orders is executing order.list method once in a while to get list of products to be imported to your system. Filter orders by create time with *created\_from* and *created\_to* parameters.

## Sync prices across all sales channels

We have everything needed for accessing and managing prices and other product details on shopping carts and marketplaces.

#### - product.update

Update prices and other product info using product.update method.

#### - product.list

Use **product.list** method to get list of products along with all related info and images. You can retrieve names, prices, attributes, categories, etc. Filter products by create/modification date, ids, etc.

#### - product.currency.add

Add product currencies with **product.currency.add** method and get list of currencies for product via **product.currency.list** method.

#### - product.child\_item.list

Find and get lists of child items of products via product.child\_item.list and product.child\_item.find methods

### Make reports

Let your customers monitor the performance on each sales channel through analytics and reports. Use the following methods to retrieve the information on stock levels and customers:

order.list

product.list

## Key Challenges of in-house integration

Developing every new connection takes resources and entails further engagement. The integration with shopping carts, marketplaces, and other related systems involves dealing with the following challenges:

### 1. Time.

On average, an integration takes 4-12 weeks to develop. In this time the responsible developer will learn the platform logic and architecture, put effort into reducing the friction between the product and the system, and very likely find themselves off base a couple of times.

### 2. Expenses.

Be ready to pay a set sum of a few thousands of dollars plus maybe extra if the need for additional development occurs. After the integration is complete and iterated to success, it will need developer work and attention because new versions will appear and this will mean upgrades to make. Plus, your clients might request modifications and custom enhancements.

#### 3. Human resources.

Each integration is both tons of work to do and a separate thorn in the side that never goes away after the work is done, that someone has to deal with. For better and more reliable results, you will want the someone to be dependable and expert, and that is not easy to find and hard to allocate if they are a part of your product team.

## How API2Cart helps

Having dealt with hundreds of integrations, our team have learnt the pain points that various web and mobile applications face. With these in mind, we crafted our unified API that lets your product communicate with clients' stores, be they based on Shopify, Magento, WooCommerce, or any other shopping cart or marketplace that we support.

Speaking the language of benefits, API2Cart offers you to do the following:

### Enhance your functionality faster

Our unified API eliminates the need to develop separate integration for each platform. Integrate once, get the data required from the platforms needed.

### Expand your market share dramatically

Win more clients by having access to data from stores built on the shopping cart they use. Each integration means another thousands of users need you.

#### Reduce cost, save time

You connect to dozens of platforms via one integration. It's months of expensive development work avoided.

#### Save resources

Concentrate on what matters for your business. We take care of platform updates.

Speaking the language of tech, API2Cart lets you do the following:

- 1. Integrate your product with more than 30 shopping carts via one API
- 2. Add stores to join the 50k+ stores successfully connected by other clients of ours
- 3. Avoid the need to maintain each connection separately
- 4. Synchronize data from stores with your product real time via webhooks enabled
- 5. Escape mapping headaches

Let us know if you have any questions. We'll be happy to discuss them in any form you like.

CONTACT US

SCHEDULE A CALL